

## Dynamic Engineers Inc.

Website: <a href="http://www.DynamicEngineers.com">www.DynamicEngineers.com</a> Email: <a href="http://www.DynamicEngineers.com">http://www.DynamicEngineers.com</a> VCXO3225BM-LJ\_CML-221 Low Jitter VCXO\_Voltage Controlled Crystal Oscillator

## **Features and Benefits**

Frequency range: 15-2100MHz Output waveform: CML Supply voltage: 1.8V Current: 70mA Max. Frequency stability vs. temperature: ±25PPM Operating temperature: -20°C to +70°C Size: 3.2x2.5x1mm Package type: Surface Mount



### **Typical Applications**

Defense Systems Mobile Radar Station Gigabit Ethernet, SONET/SDH Server & Storage, Data Center SD/HD Video, FPGA Clock Generation

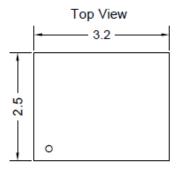
#### **Description**

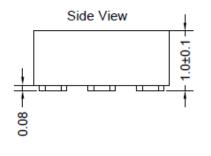
VCXO3225BM-LJ\_CML-221 is the high frequency and low jitter differential VCXO. It can be widely used in digital circuits.

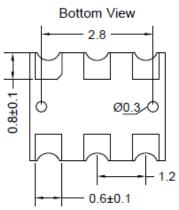
## **Mechanical Drawing & Pin Connections**



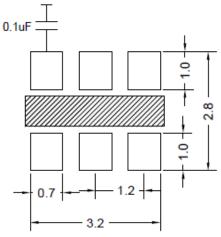
GND











Please keep the middle area blank. Do not layout any lines in this space. To ensure optimal oscillator performance, place a by-pass capacitor of  $0.1\mu F$  as close to the part as possible between Vcc and GND pads

Unit in mm 1mm = 0.0394 inches

Dynamic Engineers, Inc.

Rev. 1

Dynamic Engineers reserves the right to make changes to the company datasheet(s) along with other information contained inside, such as data tables and araphs without notification to potential customers who may have earlier revisions in their possession.



# Dynamic Engineers Inc.

Website: <u>www.DynamicEngineers.com</u> Email: <u>Inquiry@DynamicEngineers.com</u>

## **Specifications**

| Oscillator<br>Specification                        | Sym            | Condition              | Value               |      |                     | Unit   | Note |
|--|----------------|------------------------|---------------------|------|---------------------|--------|------|
|  |                |                        | Min.                | Тур. | Max.                |        |      |
| Operational Frequency                              | f <sub>0</sub> |                        | 15                  |      | 2100                | MHz    |      |
| RF Output  |                |                        |                     |      |                     |        |      |
| Output Waveform                                    |                |                        |                     | CML  |                     |        |      |
| Output Level                                       |                | Output high            | Vcc-0.085           |      | Vcc                 | V      |      |
|  |                | Output low             | Vcc-0.6             |      | Vcc-0.32            | V      |      |
| Duty Cycle   |                |                        | 45                  |      | 55                  | %      |      |
| Rise & Fall Time                                   |                |                        |                     |      | 0.35                | ns     |      |
| Startup Time                                       |                |                        |                     |      | 8                   | ms     |      |
| Tri-State  |                | Enable                 | 0.7 V <sub>cc</sub> |      |                     | V      |      |
| (Input to Pin2)                                    |                | Disable                |                     |      | 0.3 V <sub>cc</sub> | V      |      |
| Power Supply                                       |                |                        |                     |      |                     |        |      |
| Voltage  | Vcc            | ±10%                   |                     | 1.8  |                     | V      |      |
| Supply Current                                     |                | V <sub>cc</sub> =1.8V  |                     |      | 70                  | mA     |      |
| Stand by Current                                   |                | V <sub>cc</sub> =1.8V  |                     |      | 70                  | mA     |      |
| Control Voltage                                    |                |                        |                     |      |                     |        |      |
| Control Voltage                                    |                | V <sub>cc</sub> =1.8V  | 0.18                | 0.9  | 1.62                | V      |      |
| Pulling Range                                      |                |                        | ±50                 |      | ±250                | ppm    |      |
| Linearity  |                |                        |                     |      | ±10                 | %      |      |
| Modulation Bandwidth                               |                |                        | 5                   |      | 20                  | KHz    |      |
| VC Input Impedance                                 |                |                        | 5                   |      |                     | Mohm   |      |
| Frequency Stability                                |                |                        |                     |      |                     |        |      |
| Versus Temperature                                 |                |                        |                     |      | ±25                 | ppm    |      |
| Phase Noise<br>At V∞=3.3V,<br>805.664MHz Frequency |                | 1KHz                   |                     | -107 |                     | dBc/Hz |      |
|  |                | 10KHz                  |                     | -117 |                     |        |      |
|  |                | 100KHz                 |                     | -125 |                     |        |      |
|  |                | 1MHz                   |                     | -135 |                     |        |      |
| RMS Phase Jitter                                   |                | Integrated 12KHz-20MHz | 150                 |      | 300                 | fs     |      |
| Period Jitter                                      |                |                        |                     |      | 50                  | ps     |      |
| <b>Environmental Conditio</b>                      | ns             |                        |                     |      |                     |        |      |
| Operating temperature ra                           | nge            | -20°C to +70°C         |                     |      |                     |        |      |