

Dynamic Engineers Inc.

2550 Gray Falls Dr., Suite#128, Houston, TX, 77077 TEL: 1-281-870-8822 EMAIL: Sales@DynamicEng.com

PLL1919BQ-SS-1317MHz-1415MHz-A

1317-1415MHz SMD PLL Synthesizer

Features and Benefits

Frequency Range: 1317-1415MHz

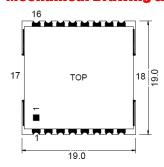
Supply Voltage: 5.0V Current: 30mA Max. 3 wire serial integer PLL Output power: +7.0dBm Max. Phase noise: -104dBc/Hz@10KHz Operating temperature: -40°C--+85°C

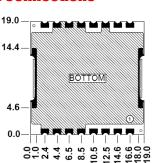
Size: 19x19x5.8mm Package type: SMD

Typical Applications

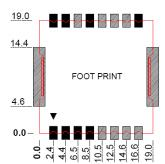
SATCOM radio link Point-to-Point radio Receiver MMDS Test Equipment WiMAX Radar

Mechanical Drawing & Pin Connections









Drawing No:

MD240072-1

Pin Connections:

Pin	Function			
1	CLK			
2	DATA			
3	LE			
4	Ref. IN			
5-8	GND			
9	VCC(VCO)			
10-12	GND			
13	RF Out			
14	GND			
15	Vcp(PLL)			
16	Lock Detect			
17&18	GND			

Unit in mm

1mm = 0.0394 inches



Dynamic Engineers Inc.

2550 Gray Falls Dr., Suite#128, Houston, TX, 77077 TEL: 1-281-870-8822 EMAIL: Sales@DynamicEng.com

PLL1919BQ-SS-1317MHz-1415MHz-A 1317-1415MHz SMD PLL Synthesizer

Specifications

Parameter		Units	Min.	Typical	Max.
Operating Frequency Range		MHz	1317		1415
Output Power		dBm	+3.0	+5.0	+7.0
Step Size		KHz		10	
Settling Time		msec		10	30
Output Impedance		Ω		50	
Phase Noise	@1kHz offset	dBc / Hz		-73	-68
Phase Noise	@10kHz offset	dBc / Hz		-104	-99
Phase Noise	@100kHz offset	dBc / Hz		-128	-123
Phase Noise	@1MHz offset	dBc / Hz		-148	-143
2nd Harmonic Suppression		dBc		-32	-20
Sideband Spurious Suppression		dBc			-65
Reference (input frequency)		MHz	5		100
Reference (input level)		dBm	-5		+5
VCO Power Supply (Vcc) Voltage		Vdc		5	
VCO Power Supply (Vcc) Current		mA		19	30
PLL Power Supply (Vcp) Voltage		Vdc		5	
PLL Power Supply (Vcp) Current		mA		5	10
Operating Temperature Range		°C	-40		+85

Dynamic Engineers, Inc. Revision: November 4, 2024 2