

Dynamic Engineers Inc.

Website: www.DynamicEngineers.com Email: Inquiry@DynamicEngineers.com PLL1919BQ-FS-2156MHz-2350MHz-A 2156-2350MHz SMD Phase Locked Loop (PLL) Synthesizer

Features and Benefits

Frequency Range: 2156-2350MHz

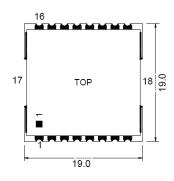
Supply Voltage: 5.0V Current: 40mA Max. 3 wire serial Fractional PLL Output power: +6.0dBm Max. Phase noise: -95dBc/Hz@10KHz Operating temperature: -40°C--+85°C

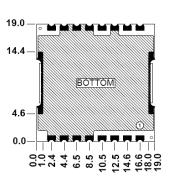
Size: 19.0x19.0x5.8mm Package type: SMD

Typical Applications

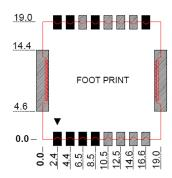
SATCOM radio link Point-to-Point radio Receiver MMDS Test Equipment WiMAX Radar

Mechanical Drawing & Pin Connections









Drawing No:

MD240072-1

Pin Connections:

Pin	Function			
1	CLK			
2	DATA			
3	LE			
4	Ref. IN			
5-8	GND			
9	VCC(VCO)			
10-12	GND			
13	RF Out			
14	GND			
15	Vcp(PLL)			
16	Lock Detect			
17&18	GND			

Unit in mm

1mm = 0.0394 inches



Dynamic Engineers Inc.

Website: <u>www.DynamicEngineers.com</u> Email: <u>Inquiry@DynamicEngineers.com</u> PLL1919BQ-FS-2156MHz-2350MHz-A 2156-2350MHz SMD Phase Locked Loop (PLL) Synthesizer

Specifications

Parameter		Units	Min.	Typical	Max.
Operating Frequency Range		MHz	2156		2350
Output Power		dBm	+2.0	+4.0	+6.0
Step Size		KHz		125	
Settling Time		msec		30	
Output Impedance		Ω		50	
Phase Noise	@1kHz offset	dBc / Hz		-90	-85
Phase Noise	@10kHz offset	dBc / Hz		-95	-90
Phase Noise	@100kHz offset	dBc / Hz		-117	-112
Phase Noise	@1MHz offset	dBc / Hz		-137	-132
2nd Harmonic Suppression		dBc		-32	-20
Sideband Spurious Suppression		dBc		-60	
Reference (input frequency)		MHz	10		250
Reference (input level)		dBm	-5		+5
VCO Power Supply (Vcc) Voltage		Vdc		5.0	
VCO Power Supply (Vcc) Current		mA		35	40
PLL Power Supply (Vcp) Voltage		Vdc		5.0	
PLL Power Supply (Vcp) Current		mA		10	15
Operating Temperature Range		°C	-40		+85